Technical Data

Metal Switches

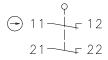


Series GC

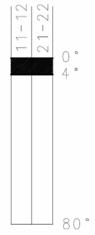
GC-A2Z AHS Description

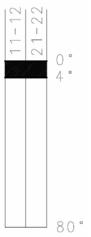
6121835833 Article number

Operating symbol



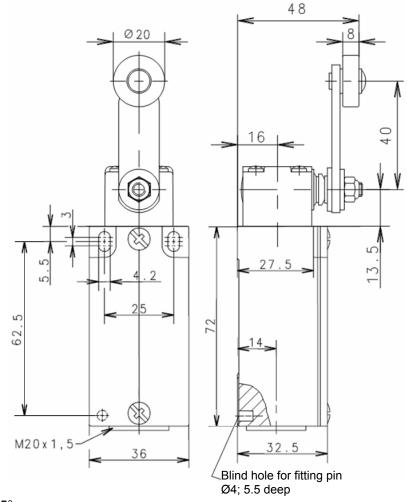
Operating diagram





Tolerances

Operating point: ± 3,5°; Actuating force: ± 10% OFF



Electrical data		
Rated insulation voltage	Ui	400 V AC
Conv. thermal current	l _{the}	6 A
Rated operational voltage	U _e	240 V
Utilization category		AC-15, U _e /I _e 240 V / 1,5 A
Direct opening action	igorphi	acc. to IEC/EN 60947-5-1, Annex K
Short-circuit protective device		Fuse 6 A gG
Protection class		I

This document will not become the contractual basis; the details included herein do not constitute any descriptions of expected conditions, so that warranties/claims for defects on account of possible variations of the actual qualities from the qualities described herein are explicitly excluded. All rights reserved. Specifications subject to change without notice!

> Date of issue: 26.03.2012 / Page 1 of 2 Document: 6121835833_en / Last update: 1 / 2258-12

Technical DataMetal Switches



Mechanical data	
Enclosure	Die-cast aluminium
Cover	Sheet aluminium
Actuator	Turret head (zinc die cast)
	roller (thermoplastic)
Ambient air temperature	-30 °C +80 °C
Contact type	1 NC, 1 NO (Zb)
Mechanical life	3 x 10 ⁶ operating cycles
Switching frequency	≤ 100 / min.
Assembly	2 x M4
Connection	4 screw terminals (M3)
Conductor cross-sections	Solid: 0,5 1,5 mm ²
	Litz wire with ferrules: 0,5 1,5 mm ²
Cable entrance	M20 x 1,5
Weight	≈ 0,2 kg
Installation position	Operator definable
Protection type	IP65 acc. to IEC/EN 60529

Actuation

By loosening the 4 screws the actuation assembly can be rotated in 90 degree increments such that 4 actuation directions are possible. The actuation assembly is to be again fastened to the housing using the 4 screws.

Standards	VDE 0660 T100, DIN EN 60947-1, IEC 60947-1
	VDE 0660 T200, DIN EN 60947-5-1, IEC 60947-5-1

Notes

The degree of protection specified (IP code) applies only to a properly closed cover and the use of an equivalent cable gland with adequate cable.

This document will not become the contractual basis; the details included herein do not constitute any descriptions of expected conditions, so that warranties/claims for defects on account of possible variations of the actual qualities from the qualities described herein are explicitly excluded. All rights reserved. Specifications subject to change without notice!

Date of issue: 26.03.2012 / Page 2 of 2 Document: 6121835833_en / Last update: 1 / 2258-12